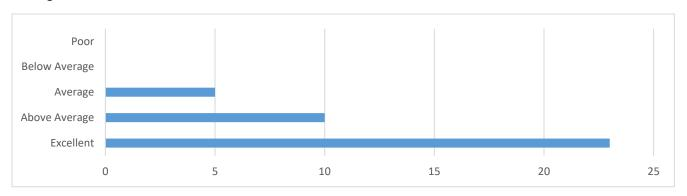
CASAS Presentation Evaluation Responses (38)

Poor (1) Below Average (2) Average (3) Above Average (4) Excellent (5)

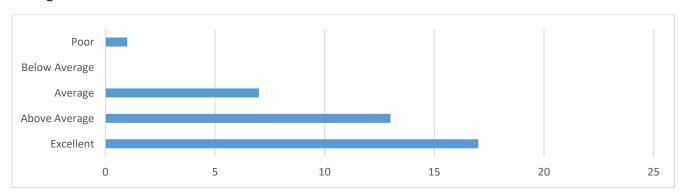
1. Based on your experience today, please rate this workshop.

Average: 4.47



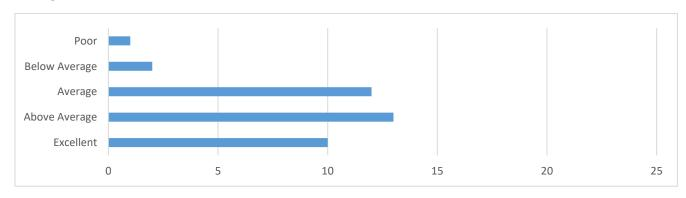
2. How helpful was the content presented in this session?

Average: 4.18



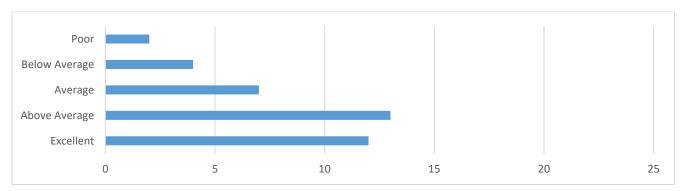
3. How likely are you to implement concepts learned in this session?

Average: 3.76



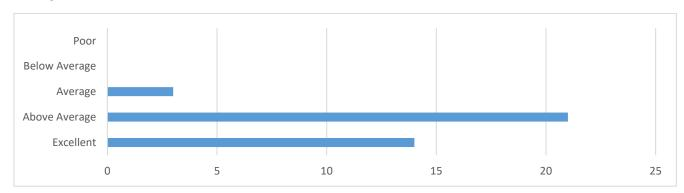
4. Please rate your understanding of AEBG Data Requirements prior to attending this session.

Average: 3.76



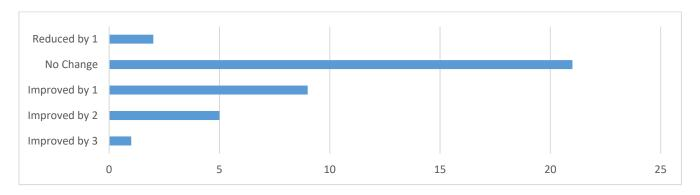
5. Please rate your understanding of AEBG Data Requirements after attending this session.

Average: 4.29



6. Improvement

Average:+0.53



Comments or Suggestions

- Great presentation; learned new techniques.
- Great overview, but I would have liked some specific examples of how to add the measurable data in CASAS. Thank you.